







With the new regulation announced by Korean government upon the mandatory quarantine.

(Updated 2021. 11. 01)

GLOBAL E&S quarantine facility package will be changed from **14 nights to 10 nights service**Price will also be adjusted based on this changed regulation.

Following new price will be applied to all students who are using our facility from November 1, 2021

MANDATORY QUARANTINE PERIOD

14 nights → 10 NIGHTS

QUARANTINE PACKAGE PRICE

(ACCOMMODATION + NORMAL MEAL)

*BELOW PRICE DOES NOT INCLUDE THE TRANSPORTATION FEE

1,246,000 KRW → **1,040,000 KRW**

^{*}Regarding the refund, please refer to the refund policy found in our website "https://stay4korea.com"



^{*}For detail information upon the reservation please contact reserve@globalenskr.com

^{*}Students who have already paid with the previous price will be refunded before their check-out



Global Education & Services is ready to help you

We provide self-quarantine accommodation services for your safe and pleasant stays in Korea.

Safe Facility Designated by the Government

We are proud to tell you that our facilities are not only first proven by the government but also working very close with them.

Nice and safe with affordable price

Accommodations, Meals, COVID-19 Test, Airport Pickup, Sim Card Everything is Included

More than 5,000 international students have already used our quarantine facility

With multinational staffs we are ready to greet international students at any time







Reservation

 Make the reservation on our website

(https://stay4korea.com)

- Fill in reservation information and get Invoice
- Make the payment within 7 days
- Upload required documents and receive confirm mail

Arrival

Pick-up & Check-in

- Arrive at Incheon Airport
- Install Self-Quarantine
 Safety Protection App and fill up the information form
- Find our staff at waiting area and check your information
- Take the assigned vehicle to leave the airport
- Take the 1st Covid -19 Test before check-in

Self-Quarantine / Last day

Quarantine Period

- Self-Quarantine period includes 10 nights.
- Provide meal base on your menu choice during the reservation
- 2nd Covid-19 Test is taken
 1-2 days before quarantine period ends. Transportation is arranged by our staff
- Final receipt will be given on check-out day
- Free to leave the hotel on Check-out date after 12pm

PRICE

Accommodation Fee

for 10 Nights

800,000 KRW

Transportation Fee

Airport Escort + 1st / 2nd COVID Test

*TRANSPORTATION FEE IS PAID AT THE HOTEL

About 80,000~140,000 KRW

Price depends on the number of people you ride with

Meal Fee

8,000 KRW / Meal

SIM CARD

FREE for 1 month



- * Sim Card registration is optional but it is mandatory to use 3 months (Only 1st month is paid by GLOBALENS)
- * For special meal (e.g. Halal, Vegetarian) there is additional charge of 1,000 KRW per meal
- * No refund for the meal cancellation
- * All the transportation is arranged with the reservation and students are asked to pay the fees at the hotel

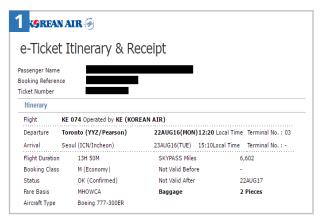




RESERVATION PROCESS

- 1. Access https://stay4korea.com
- 2. Click "RESERVATION" button to start the reservation and follow the full process to complete
- 3. Invoice is shown at "MY QUARANTINE" page
- 4. Payment should be transferred to the account written in the INVOICE within 7 days after invoice mail is sent. (Please contact the reservation team "reserve@globalenskr.com" if you have problem with the reservation or payment)
- 5. Confirmation email is sent when payment is confirmed and required documents are uploaded. (Click "My Reservation" to make changes regards reservation information)

REQUIRED DOCUMENTS





(Flight Itinerary)

(Payment Receipt)

Please prepare the following documents to receive the confirm mail

- 1. Flight Itinerary
- 2. Payment Receipt written in English





ARRIVAL PROCESS



- 1. Before landing, fill up Health Questionnaire, Traveler Declaration Form on airplane
- 2. At airport quarantine booth, access to airport WIFI and **install Self-Quarantine Safety Protection App** by scanning the QR code.
- 3. Fill up the survey with *Korean contact information & university information. (Following information will be given to the student by GLOBALENS after reservation) This process is for Airport staff to check your identification with us
- 4. Fill out the Self-Quarantine Application Form and get a consultation from airport health inspector
- 5. Go though the immigration and find luggage from assigned belt.
- After the entry, please find our staff at "Seoul International Students Information Desk" located at the meeting point in Arrival Hall of each Terminal
 - * Please read the Pick-up Guide sent with the confirmation mail for detail information

COVID-19 TEST PROCESS



地址和联系方式信息准确的填写在流行病学调查书里,才能收到正确的检查结果

- 공항
 Airport

 보건소
 Healthcare Center

 Genter

 4리시설
 Self-Quarantine Hotel
- From airport, student visit local healthcare center for COVID-19 Diagnostic Test with transportation we arrange. Individuals must take COVID-19 Diagnostic test within 3 days from arrival date. (Require Passport)
- At Healthcare Center, register with your personal information and * our accommodation address/ contact number. (Following information for the health center will be given to the student by GLOBALENS before visiting the health center)
- 3. Get a consultation from medical staffs. Samples are taken from individual's nose and mouth with cotton swabs.
- 4. After the test, take the vehicle we provide to the hotel.
- Take 2nd COVID-19 Test 1~2 days before the end date of Self-Quarantine period
- * Student will receive the 1st COVID-19 test on arrival date if student leave the airport before 16:00 pm (Mon Fri)
- * Students who arrive after 16:00 pm, will take the 1st COVID-19 test next day





SELF-QUARANTINE SERVICE

ACCOMMODATION





- ✓ Stay in our decent hotels in downtown Seoul.
- ✓ A single room with a toilet will be assigned for each person.
- ✓ Staffs are available 24 hours for your service and can help you with Korean, English, and Chinese.
- ✓ Basic necessities are provided (Toilet paper, Shampoo, Body soap, Laundry soap, Towel)
- ✓ Quarantine necessities are provided (Thermometer, Trash bag, Bottled water)



MEAL SERVICE







- ✓ Meal is provided as follows: Breakfast 8:00~9:00 | Lunch 12:00~13:00 | Dinner 18:00~19:00
- ✓ There are three meal types (Normal, Vegetarian, Halal) . You will decide the meal type during the reservation for the whole quarantine period.
- ✓ Meal orders can not be changed once they are submitted due to our ordering system.
- ✓ We will provide fresh and healthy food for everyday meal.
- ✓ No refund for meal cancellation









INSTALL "KAKAO TALK" APPLICATION

Please install Korean chatting application **"Kakao Talk"** on your phone and create an account

CREATE A 'KAKAOTALK' ACCOUNT HERE



https://accounts.kakao.com/weblogin/create_account?continue=https://accounts.kakao.com&lang=en

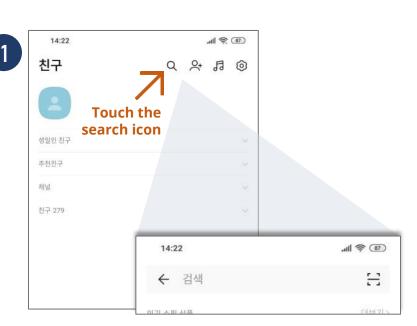




STEP 2

ADD "GLOBALENS" IN KAKAO CHANNEL

Search "GLOBALENS" in "KakaoChannel" and add channel









ADD "GLOBALENS" IN KAKAO CHANNEL





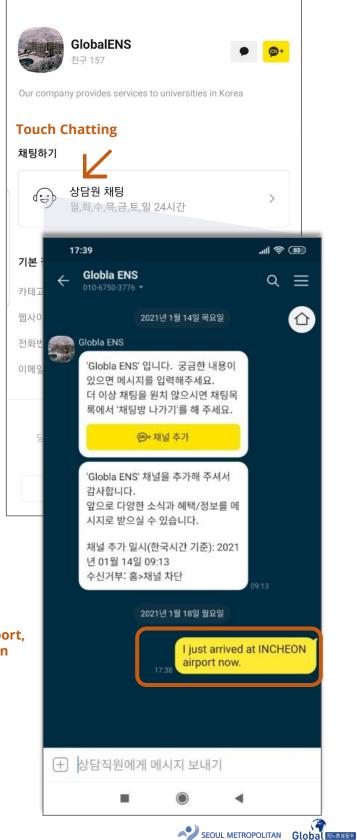


INFORM US YOUR LOCATION ON ARRIVAL

Let us know where you are when entering the country

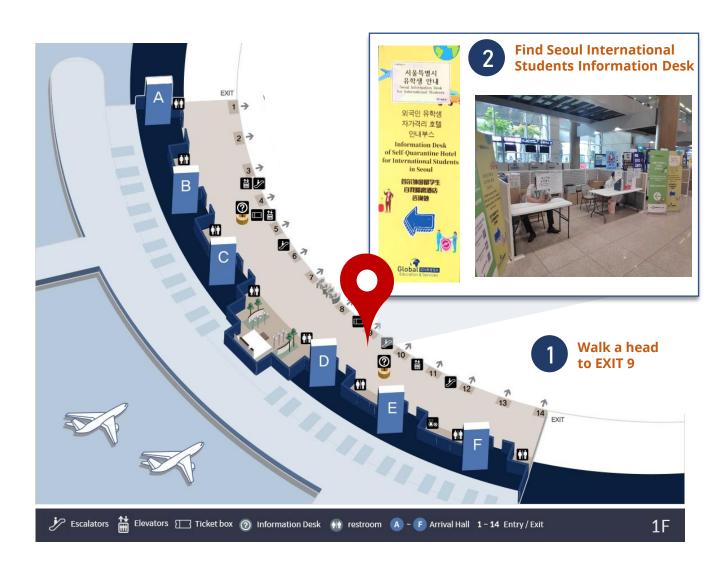
- * Be sure that you are connected to the INTERNET (AIRPORT FREE WIFI)
- * You may contact us through the channel if you have any problem during the quarantine process and immigration

After arriving at the airport, **Send arrival confirmation** message through 'KakaoChannel'



FIND "SEOUL INTERNATIONAL STUDENTS INFORMATION" DESK

TERMINAL 1 WAITING AREA LOCATION



After arriving at the waiting area of Terminal 1 Gate 9 **Visit Seoul International Students Information Desk** and contact our staff.

* Please check your Kakao chat from us constantly until you take our pick-up taxi







SEND US YOUR SELFIE AT WAITING AREA

TERMINAL 2 GATE A WAITING AREA LOCATION

1F

After arriving at the waiting area of Terminal 2 Gate A

B

Send us your selfie

(standing in front of "LOTTERIA") to our channel chat and contact our staff.

* Please check your Kakao message send from us constantly until you take our pickup taxi



Find "LOTTERIA" if you are near to Gate A



Take a selfie in front of "LOTTERIA"



?

Send your selfie to our channel







SEND US YOUR SELFIE AT WAITING AREA

TERMINAL 2 GATE B WAITING AREA LOCATION

1F

Convenience store

Seven Eleven

After arriving at the waiting area of Terminal 2 Gate B

Send us your selfie

(standing in front of "PARIS BAGUETTE") to our channel chat and contact our staff.



Commercial Facilities

Beverage

Bizen(Flower Café)

Dining

Lotteria















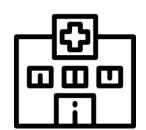
MEET OUR STAFF AND ARRIVE AT SELF-QUARANTINE HOTEL

After meeting our staff at the airport. You will be given information about the self-quarantine hotel and contact number to fill the form at the public health center.

Take the assigned taxi to the public health center to receive COVID-19 test

After the test, take the same taxi to arrive at your selfquarantine hotel.

- * You will receive your 1st COVID test on arrival date if you leave the airport before 16:00 pm (Mon - Fri)
- * If you arrive after 16:00 pm, you will take the 1st COVID test next day



Head to public health center for 1st COVID test



Meet our staff and take assigned taxi

NOTICE:

We arrange all the transportation with the reservation, however payment are made on-site by student. The price may range between (80,000~140,000 KRW)

*INVOICE amount does not include transportation fee



Arrive at selfquarantine hotel and Check-in





